Entrada Hex Handle

Technical Specifications





Product Details

Dimensions (mm)	600, 900, 1200 L x 22 Dia
Material	Solid Brass
Finishes	Aged Brass Blackened Brass All finishes are sealed with a clear satin lacquer unless specified otherwise.
Mounting Hardware Included	Yes
Screw / Bolt Type	M5
Mounts From	Back

Entrada Hex Handle

Technical Specifications

Dimensions Guide



Handle Length: 600mm **Handle Width:** 22mm

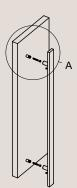


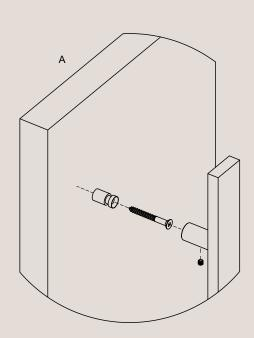
Handle Length: 900mm **Handle Width:** 22mm



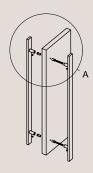
Handle Length: 1200mm Handle Width: 22mm

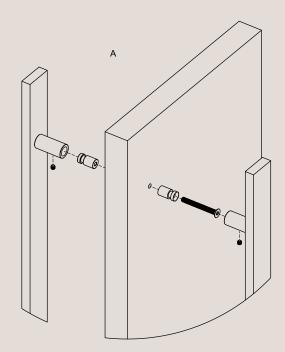
Blind Hole Mounted Guide





Back To Back Mounted Guide





Entrada Hex Handle

Technical Specifications

Product Care

- Regular gentle care and maintenance will preserve and extend the life of your product.
- We suggest cleaning weekly, remove dust with a dry soft microfibre cloth, a damp microfibre cloth may be also be used for tougher areas.
- We recommend only using water. Avoid using cleaning products, oils, and other polishes as they may cause permanent damage.
- We recommend wearing gloves when installing and cleaning your products.
- Do not leave moisture, cleaning products, or solutions on the surface of our products as they may erode the lacquer.

